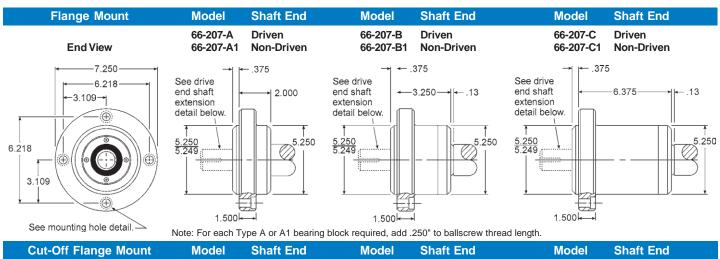
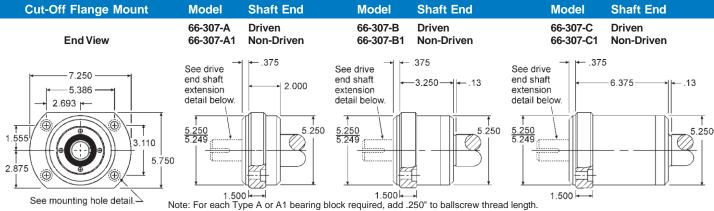
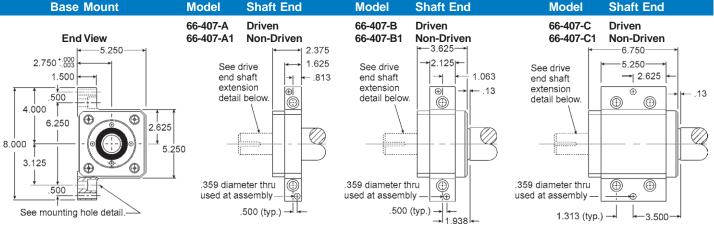
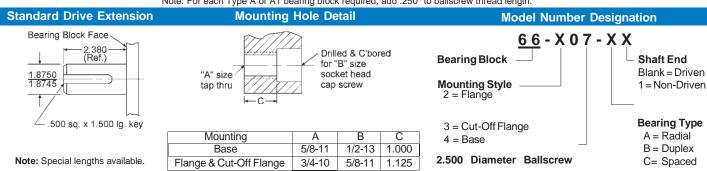
COMPTROL BEARING BLOCKS 2.50" DIAMETER BALLSCREWS







Note: For each Type A or A1 bearing block required, add .250" to ballscrew thread length.



Notes

- 1. All dimensions in inches unless otherwise specified.
- 2. Refer to Page 3 for Nominal Load Capacities.
- 3. End journals must be machined per dimensions.

- Custom and metric bearing block assemblies and/or drive end journals are available.
- 5. Dimensions and specifications subject to change without notice.